CHURCHILL DOWNS

Investor Presentation

November 13, 2024

Forward-Looking Statements

Certain statements made in this presentation contain various "forward-looking statements" within the meaning of the "safe harbor" provisions of the Private Securities Litigation Reform Act of 1995. Forward-looking statements are typically identified by the use of terms such as "anticipate," "believe," "could," "estimate," "expect," "intend," "may," "might," "plan," "predict," "project," "seek," "should," "will," "scheduled," and similar words or similar expressions (or negative versions of such words or expressions), although some forward-looking statements are expressed differently. Although we believe that the expectations reflected in such forward-looking statements are reasonable, we can give no assurance that such expectations will prove to be correct. Important factors that could cause actual results to differ materially from expectations include the following:

- the occurrence of extraordinary events, such as terrorist attacks, public health threats, civil unrest, and inclement weather, including as a result of climate change;
- · the effect of economic conditions on our consumers' confidence and discretionary spending or our access to credit, including the impact of inflation;
- additional or increased taxes and fees;
- · the impact of any pandemics, epidemics, or outbreaks of infectious diseases, and related economic matters on our results of operations, financial conditions and prospects;
- lack of confidence in the integrity of our core businesses or any deterioration in our reputation;
- loss of key or highly skilled personnel, as well as general disruptions in the general labor market;
- the impact of significant competition, and the expectation that competition levels will increase;
- changes in consumer preferences, attendance, wagering, and sponsorships;
- risks associated with equity investments, strategic alliances and other third-party agreements;
- inability to respond to rapid technological changes in a timely manner;
- · concentration and evolution of slot machine and historical racing machine (HRM) manufacturing and other technology conditions that could impose additional costs;
- · failure to enter into or maintain agreements with industry constituents, including horsemen and other racetracks;
- · inability to successfully focus on market access and retail operations for our TwinSpires sports betting business and effectively compete;
- online security risk, including cyber-security breaches, or loss or misuse of our stored information as a result of a breach including customers' personal information could lead to government enforcement actions or other litigation;
- reliance on our technology services and catastrophic events and system failures disrupting our operations;
- inability to identify, complete, or fully realize the benefits of, our proposed acquisitions, divestitures, development of new venues or the expansion of existing facilities on time, on budget, or as planned;
- · difficulty in integrating recent or future acquisitions into our operations;
- · cost overruns and other uncertainties associated with the development of new venues and the expansion of existing facilities;
- · general risks related to real estate ownership and significant expenditures, including risks related to environmental liabilities;
- personal injury litigation related to injuries occurring at our racetracks;
- · compliance with the Foreign Corrupt Practices Act or other similar laws and regulations, or applicable anti-money laundering regulations;
- · payment-related risks, such as risk associated with fraudulent credit card or debit card use;
- work stoppages and labor problems;
- risks related to pending or future legal proceedings and other actions;
- highly regulated operations and changes in the regulatory environment could adversely affect our business;
- restrictions in our debt facilities limiting our flexibility to operate our business;
- failure to comply with the financial ratios and other covenants in our debt facilities and other indebtedness;
- increases to interest rates (due to inflation or otherwise);
- · disruption in the credit markets or changes to our credit ratings may adversely affect our business;
- increase in our insurance costs, or any inability to obtain similar insurance coverage in the future, and inability to recover under our insurance policies for damages sustained at our properties in the event of inclement weather and casualty events; and
- other factors described under the heading "Risk Factors" in our most recent Annual Report on Form 10-K and in other filings we make with the Securities and Exchange Commission.
- We do not undertake any obligation to update or revise any forward-looking statements, whether as a result of new information, future events or otherwise, except as required by law.



Table of Contents

- Business Overview and Case for Investing
- Segment Overviews:
 - Live and Historical Racing
 - TwinSpires
 - Gaming
- Capital Management
- ESG
- Appendix



Business Overview and Case for Investing



Churchill Downs Incorporated ("CDI") Overview

We have a unique and diverse collection of entertainment assets that generate high margins with significant Adjusted EBITDA and Free Cash Flow

Churchill Downs Racetrack ("CDRT")	Historical Racing Machines ("HRMs")	TwinSpires	Gaming
Hosts the longest continuously held annual sporting event in the U.S., the Kentucky Derby	<u>Kentucky</u> Six gaming entertainment venues with ~4,640 HRMs and two HRM expansion projects underway	One of the largest and most profitable U.S. online wagering platforms for horse racing Expanding pari-mutuel content and technology	Twelve gaming properties ¹ with ~14,800 slot machines and video lottery terminals ² and ~370 table games in eleven
Kentucky Oerby	<u>Virginia</u> Eight HRM properties with ~4,450 HRMs and two HRM expansion	services to B2C sports betting platforms Exacta provides HRM technology to third	states
¹ Includes Miami Valley Gaming, 50% owned Ohio jour	projects underway <u>New Hampshire</u> Chasers Poker Room in Salem with significant	parties and reduces internal HRM costs in Virginia & Kentucky	
	HRM and table game expansion opportunity	rned Illinois joint venture	

² Includes HRMs at Fair Grounds off-track betting facilities ("OTBs")

Case for Investing

The Kentucky Derby

- Iconic and irreplaceable asset
- Consistent high margin growth and significant free cash flow over the long-term from marquee asset
- Growing international engagement through Japan and European Roads to the Derby

Diverse Organic Growth

- Expansion of HRM properties in Kentucky, Virginia, New Hampshire, Louisiana, and other states
- Provider of HRM technology to existing and future central determinant system businesses
- One of the most profitable, industry-leading online wagering platforms for horse racing driven by access to best-in-class racing content and linkage to the Kentucky Derby
- Diverse portfolio of wholly-owned regional gaming properties and strategic equity investments

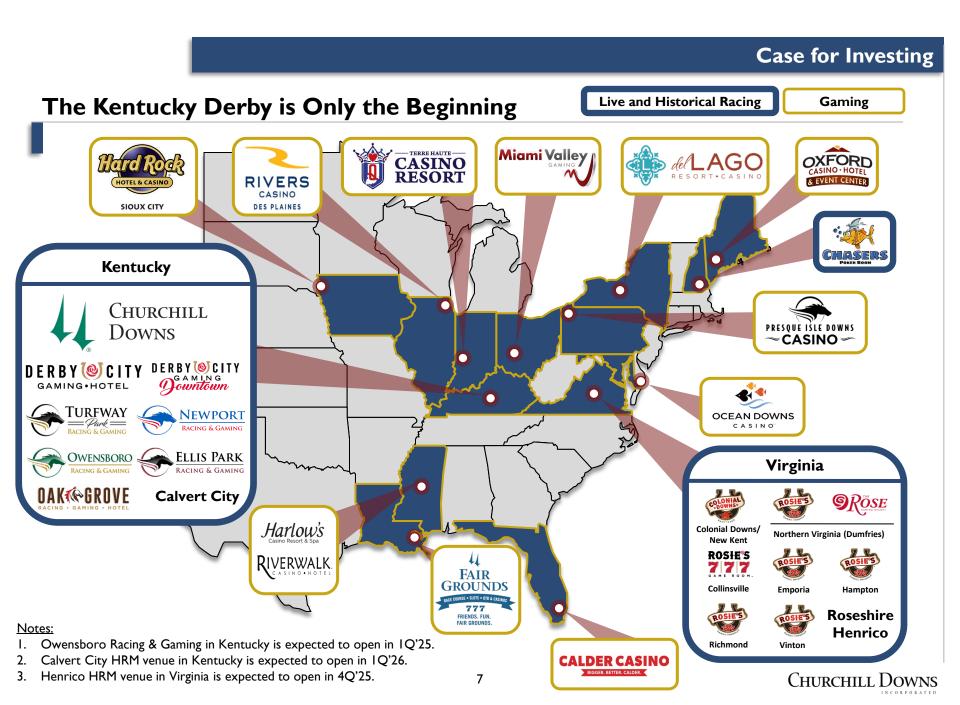
Strong Financial Profile

- Strong free cash flow generation with disciplined maintenance capital spending
- Ability to pursue strategic reinvestment in organic growth, M&A, dividends, and share repurchases to maximize shareholder returns
- Conservative balance sheet with financial flexibility and significant access to capital

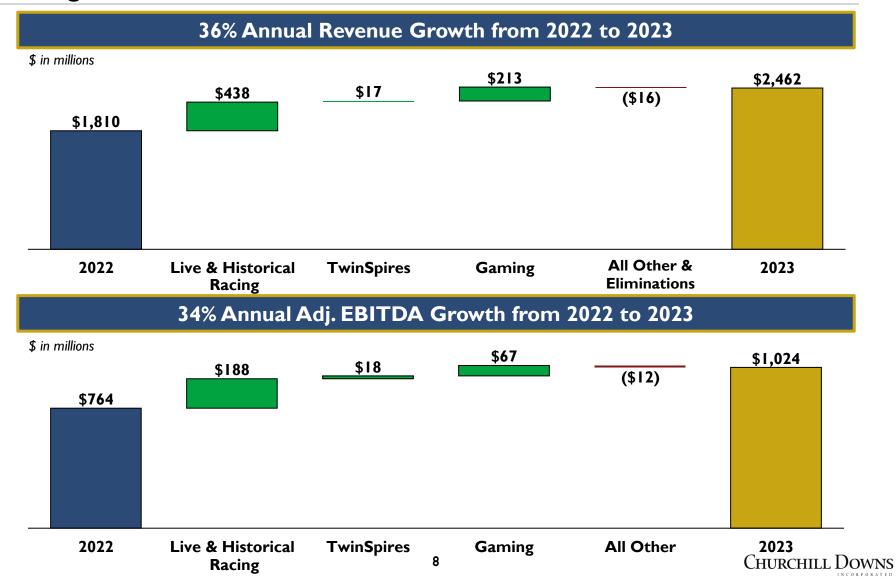
With a Proven Management Team and Organizational Depth for Execution

- Proven record of disciplined capital allocation and earnings growth
- Successful track record of integrating new businesses and execution of organic growth projects
- Diverse backgrounds with multi-industry, technology, and international experience

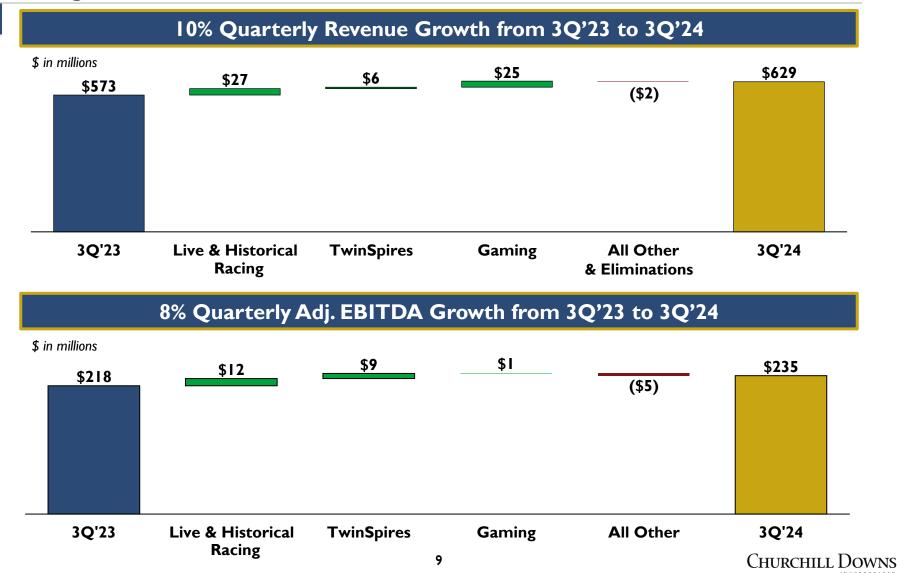




Strong 2023 Performance

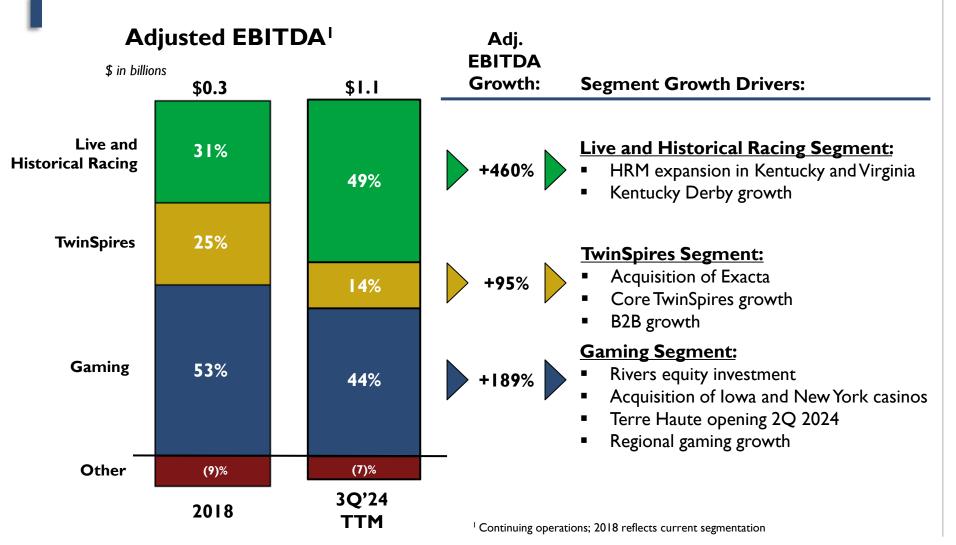


Strong 3Q'24 Performance



Case for Investing

One of a Kind Portfolio



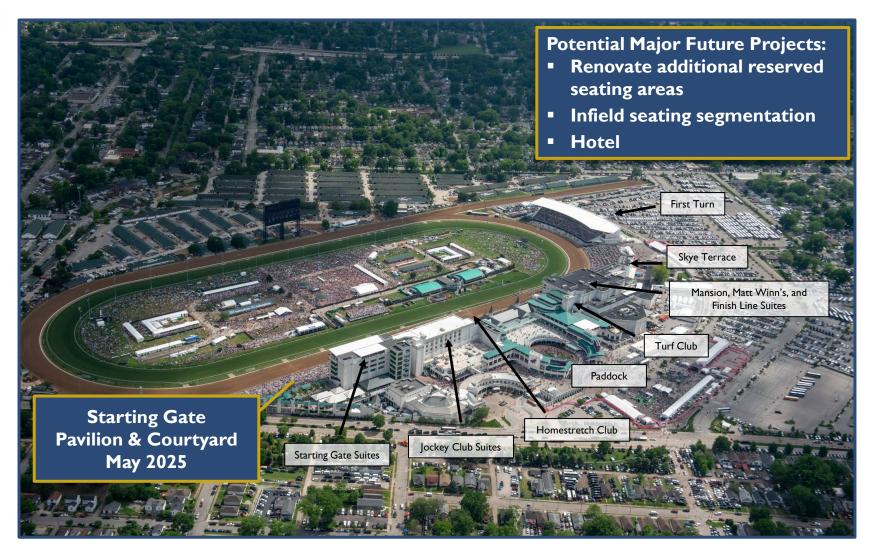
CHURCHILL DOWNS

Project Capital Investments

Summary o	of Project Capital Investments		
	Location – Project	Target Completion	Planned Spend (\$ Millions)
The Kentucky Derby	CDRT – Starting Gate Pavilion & Courtyard	April 2025	\$80-90
	Northern Virginia – The Rose Gaming Resort	October 2024	\$460
	Virginia – Richmond HRM Expansion	December 2025	\$40-45
Historical	Virginia – Henrico HRM Venue	4Q'25	\$30-40
Racing Machines	Western Kentucky – Owensboro Racing & Gaming	IQ'25	\$100
	Southwestern Kentucky – Calvert City HRM Venue	I Q'26	\$40-50
	New Hampshire – Salem HRM Venue	TBD	TBD

Announced Project Capital Investments

On-Going Capital Investments at Churchill Downs Racetrack



Announced Project Capital Investments

Future Capital Investments at Churchill Downs Racetrack

Next chapter of growth for the Kentucky Derby

- Developing a series of new projects to be executed through 2028
- Provide new and unique experiences for guests at various prices

Skye Terrace

- Replace and extend existing Skye Terrace
- 5-story structure will provide iconic views along ~500 feet of the rail just past the finish line with new price point for entry-level premium tickets

Extraordinary Reimagination of Infield

- Conversion of temporary structures to permanent premium structures & hospitality
- Create an exclusive and luxury experience around the Derby Winner's Circle
- Elevate infield experience with a permanent structure for concessions and sponsorship activations
- Build a new tunnel under the racetrack to better connect the front side to the infield



Projected to Increase Permanent Seats by 20%

Announced Project Capital Investments

Virginia Development Rights

The Rose Gaming Resort

- The Rose Gaming Resort is located ~30 miles south of Washington DC off I-95
 - ~170K average daily traffic volume, per Virginia
 Department of Transportation
 - ~6.5 million people in the Northern Virginia & Washington DC market
- HRM entertainment venue
 - 1,650 HRMs
 - 102-room hotel with 2,540 space parking garage
- \$460 million total investment
 - ~\$50 million remaining after September 30, 2024
- Opened October 21, 2024



Future HRM Expansion

- Opportunities for further expansion throughout the Commonwealth of Virginia
 - Henrico County HRM venue with 175 HRMs expected by 4Q'25¹
 - Remainder expected to be deployed in Richmond by 4Q'25
- May reallocate HRMs from existing locations to new locations



¹ Henrico HRM venue plans were approved by the Henrico County CHURCHILL DOWNS 14 Office of Building Construction and Inspections on November 7, 2024

Western Kentucky Strategy

Ellis Park Racing & Gaming

- Ellis Park, located in Henderson, Kentucky, serves the Western Kentucky market and is approximately 10 minutes from downtown Evansville, Indiana
- CDI has enhanced Ellis Park racing:
 - Improved customer racing experience
 - Safety and environmental compliance
 - Increased purse money
 - Added stakes races
- Ellis Park traditionally runs a ~25-day Thoroughbred race meet from early July to late August and has ~300 HRMs in its grandstand facility



Owensboro Racing & Gaming

- Owensboro Racing & Gaming will be located with convenient access to Highway 60 and ~6 miles from Owensboro city center
- HRM entertainment venue will include:
 - 600 HRMs
 - Retail sportsbook
 - Simulcast wagering
 - Food & beverage offerings
- Total spend of \$100 million
- Scheduled to open in IQ'25



CHURCHILL DOWNS

New Hampshire HRM Strategy

Chasers

- Located in Salem, New Hampshire
 - Approximately 30 minutes from downtown Boston
 - The Boston Metro Area (Boston-Cambridge-Newton) has a population of ~4.9 million people
- Chasers is one of the leading New Hampshire charitable gaming operators
 - Under New Hampshire law, a portion of revenue from charitable gaming operations is allocated to nonprofit organizations licensed in the state
- CDI plans to construct a new HRM venue with HRMs and table games

Exacta Opportunity in New Hampshire

- CDI owns one of 13 HRM active licenses in New Hampshire
- New Hampshire statute requires every HRM property to utilize two HRM technology system providers
- Exacta is a provider of HRM technology that can be marketed to other HRM license holders in New Hampshire

Live and Historical Racing Segment



Kentucky Live and Historical Racing Overview

Four racetracks in Kentucky with eight HRM venues

Live Racing	KY Historical Racing Facilities		Total Segment Key Metrics		Metrics
Churchill Downs	Derby City Gaming		\$ in millions	2023	3Q'24
Home of the Kentucky Derby	Derby City Gaming Downtown		-		YTD
Truef your Doub	Turfway Park Racing & Gaming		Revenue	\$1,085	\$992
Turfway Park	Newport Racing & Gaming	VPY / VPQ +6	+68%	+17%	
	Oak Grove Racing, Gaming & Hotel				
Oak Grove	Calvert City HRM Venue (1Q'26)		Adjusted EBITDA	\$475	\$473
	Ellis Park Racing & Gaming				
Ellis Park	Owensboro Racing & Gaming (1Q'25)		VPY / VPQ	+65%	+22%

Properties in red italics are not yet open.

Four racetracks in Kentucky with ~4,640 HRMs at eight properties currently with approval for up to 9,000 HRMs

The Kentucky Derby Overview

The Kentucky Derby utilizes the magic and mystique of Churchill Downs to create unique experiences for our guests



The Kentucky Derby

The Kentucky Derby - By The Numbers

Significant broadcast interest creates long-term support for iconic entertainment event

Most Widely Distributed Derby in History on a Global Scale

- 20.1 million peak viewership, highest since 1989 (13% growth YoY)
- I 6.7 million average viewership
- NBC broadcast on 16 networks in 174 territories (33% growth YoY)
- Social media engagements saw 60% growth YoY with over 177 million impressions
- Television lead-up coverage included: Today Show, Tonight Show with Jimmy Fallon, The Kelly Clarkson Show, The Players, Access, and E! News
- Lifestyle lead-up coverage included: At Home Menu with Martha Stewart and the first official Kentucky Derby Style Guide with Zanna Roberts Rassi
- Kentucky Derby to be presented on NBC & Peacock through 2032





ComparableViewership	2024 Date	Network	Avg.Viewers ¹
150 th Kentucky Derby	May 4 th	NBC	16.7
Masters Final Round	Apr 14 th	CBS	9.6
Daytona 500	Feb 19 th	Fox	6.0
Indy 500	May 26 th	NBC	5.3
Formula One Miami Grand Prix	May 5 th	ABC	3.1

¹ Viewership in millions

CHURCHILL DOWNS

The Celebration Leading Up to the Kentucky Derby

Various non-affiliated organizations celebrate the Kentucky Derby



Fillies Derby Ball An evening of dinner, dancing, and live entertainment

Thunder Over Louisville The largest annual fireworks display in North America







Great Balloon Race A beloved family tradition where color fills the Louisville sky to signal that Derby is near

Kentucky Derby Festival Marathon A Boston Marathon qualifying race which runs through Churchill Downs Pegasus Parade A family-friendly parade through Downtown Louisville featuring marching bands & floats

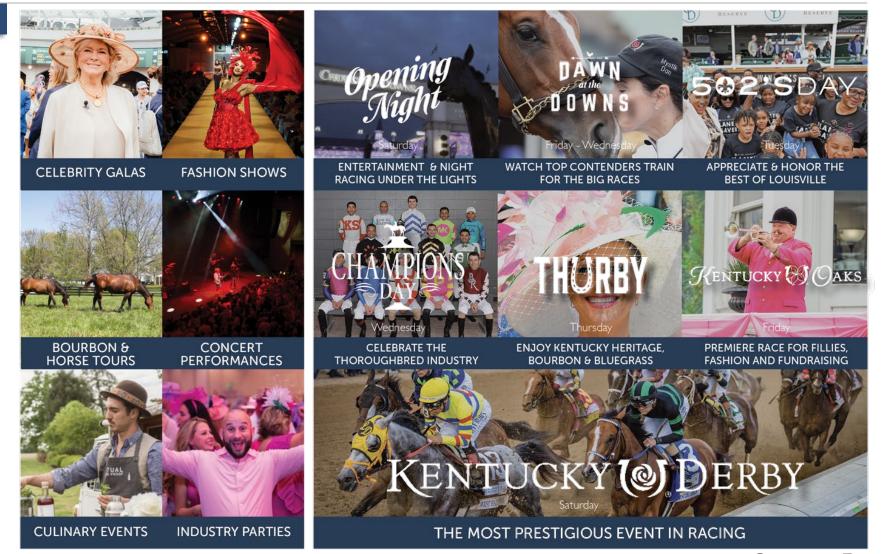
Economic Impact to Louisville ... over \$400 million¹

¹According to most recent local reports following 2023 Derby and economic impact study conducted by Reuters in 2022.



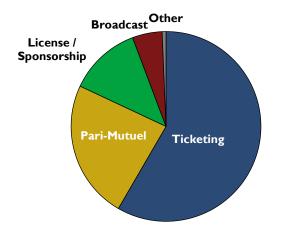
The Kentucky Derby

The Lead Up to the Kentucky Derby



A Premier International Sporting & Entertainment Event

Derby Week Revenue



Premium tickets are largest contributor to revenue

- Over a third of reserved seats are under noncancellable contracts with staggered 3-7 year expirations through personal seat licenses, suite contracts, and other agreements
- Remaining reserved seats are sold in advance of the event
- Demand for premium tickets continues to exceed supply

Kentucky Derby Growth Strategy

Leverage unique experiences and make strategic capital investments

- Enhance guest experience to enable pricing differentiation for reserved seats
- Expand Derby Week offerings and attractions
- Execute capital investments to enable segmentation of guests who do not have a reserved seat

Attract additional sponsorships

Expand European Road to Derby and Japan Road to Derby







The Kentucky Derby

Investing Capital in Unique Experiences

		Enhance Guest Experience	Enable Price Differentiation	Capital Investments to Enable Segmentation
2021	Conversion to all-inclusive experience for all reserved seating	\checkmark	\checkmark	\checkmark
2022	Homestretch Club	\checkmark	\checkmark	\checkmark
2023	First Turn Experience	\checkmark	\checkmark	\checkmark
2024	Paddock Project	\checkmark	\checkmark	\checkmark
2025	Starting Gate Pavilion & Courtyard	\checkmark	\checkmark	\checkmark

Enhances Long-Term Shareholder Value

Paddock Project at Churchill Downs Racetrack

Enhanced the Paddock experience for nearly every guest for the 150th Kentucky Derby in May 2024

- Up to \$200 million with a payback period of < 8 years</p>
- Redesign improved the flow of guests throughout the Paddock
 - Larger paddock walking ring for viewing the horses prior to the races
 - New Paddock Club in the area on the first floor under the Twin Spires provides views of the paddock and views of the tunnel that the horses walk through
 - New hospitality and other amenities for guests in certain areas of the 3rd floor clubhouse seats
 - New terraces including a new Turf Club Balcony overlooking the Paddock









The Kentucky Derby

Starting Gate Pavilion Renovation at Churchill Downs Racetrack

Replacing the existing grandstand and improving amenities for the 151st Kentucky Derby in May 2025

- \$80-\$90 million with a payback period of < 8 years</p>
- Transforms existing outdoor bleachers into a combination of 8,300 new comfortable seating varieties
 - Updated seating options will include stadium-style seats and rail boxes along the dirt track's outer rail that will offer "trackside" seating experience where guests will be able to watch horses break from the Kentucky Derby Starting Gate
- Refreshes and adds amenities for 2,800 guests in the existing third floor box seats under the SAP Starting Gate Suites
 - Provides a more upscale social environment by converting existing second floor amenity area into a covered outdoor courtyard environment with new and permanent concessions, bars, and wagering windows
 - Creates additional space for overall guest circulation and adds an outdoor balcony for added dining seats





Sponsorship Strategy

Building relationships with sponsors targeting luxury, lifestyle and technology categories for both onsite experiences and Derby parties around the globe

- Partners include Woodford Reserve, SAP, Longines, Ford, Accenture, FanDuel, Sports Illustrated, and White Claw
- Woodford Reserve will be the presenting sponsor of the Kentucky Derby through 2027
- Longines returned as the presenting sponsor of the Kentucky Oaks in 2024 and will continue through 2028



International Growth Strategy

Three unique Roads to the Derby for a horse to qualify in one of 20 coveted Derby starting positions

United States

Horses compete for a Derby starting position through 36 races from September through April

Japan

Horses compete for one Derby starting position through four Japanese races from November to March

Euro / Mideast

Horses compete for one Derby starting position through seven European and UAE races from September to April



Growth Potential

- New international customers for the Derby
- Additional wagering
- Provides extended marketing opportunity for sponsors





HRM Business

A historical horse racing machine ("HRM") is a gaming device that uses the results of previously run horse races to approximate the gaming experience of Class II and Class III machines

 Top game titles / themes are from Aristocrat, Light and Wonder, International Game Technology, Konami Gaming, Ainsworth Game Technology, AGS, and Everi

Unique early stage growth model

- CDI's HRM business is still in relatively early days, with recently opened properties ramping up and new properties yet to open
- Consumer education on HRMs is still developing in all of our markets
- Opportunity remains for innovation in HRM products that can be offered to consumers
- CDI has the opportunity to expand into other states



HRM Entertainment Venues - Kentucky

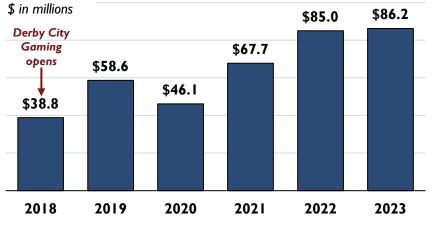
Nine racing licenses have been awarded by the Kentucky Horse Racing and Gaming Corporation and are each allowed to have a main facility and one "annex" facility with HRMs within a 60-mile radius of the licensed racetrack

- CDI holds four racing licenses Churchill Downs Racetrack, Oak Grove, Turfway Park, and Ellis Park
 - Churchill Downs Racetrack is permitted to have Derby City Gaming¹ & Derby City Gaming Downtown as an annex
 - Turfway Park has Newport Racing and Gaming as an annex
 - CDI has announced an annex for Ellis Park in Owensboro, Kentucky and Oak Grove in Calvert City, Kentucky
- Purse contributions from the HRM facilities attract more and better-quality horses resulting in betterquality racing content which strengthens the foundation of the entire horse industry in Kentucky and benefits TwinSpires



¹ Derby City Gaming operates at Churchill Downs Racetrack's ancillary training facility in Louisville, Kentucky

Purses Paid to Horse Owners at CDRT



17% Average Annual Growth Rate

Churchill Downs Racetrack and Derby City Gaming

	DERBY OCITY	DERBY OCITY	Churchill Downs	
Opened	Sep. 2018	Dec. 2023		
Total investment (\$ millions)	\$158 ¹	\$90²	Future Organic	
Proximity to major market	8 mi. to Downtown Louisville	Downtown Louisville	Growth Opportunity	
Retail sports betting	Sept. 2023	Dec. 2023	Sept. 2023	
Win/Unit/Day ³	\$447 ⁴	\$110 ⁵		
HRMs	1,300	500		
HRM capacity approval to date		3,000		

¹ Reflects total investment for property, including expanded gaming floor & hotel

² Reflects total investment for completed project

³ Based on the pari-mutuel wagering data from the Kentucky Horse Racing and Gaming Corporation

⁴Based on average of 1,296 operational HRMs for twelve months ended August 31, 2024

⁵ Derby City Gaming Downtown opened December 6, 2023; Win/Unit/Day reflects the average of 474 operational HRMs for December 6, 2023 through August 31, 2024

Derby City Gaming & Hotel

- Operates as Churchill Downs Racetrack's ancillary training facility in Louisville, Kentucky
- HRM entertainment venue includes:
 - Center bar with large format televisions, two food venues, open-air gaming patio, and retail sports betting
- Opened expanded gaming floor late 2022 and a new hotel and restaurant Oliver's Chop House & Bourbon Bar in June 2023
- Supports purse funding for Churchill Downs Racetrack meets

Derby City Gaming Downtown

- Opened in Downtown Louisville in December 2023
 - Targets tourism, "Bourbonism," and convention attendees
- HRM entertainment venue includes:
 - Open-air gaming patio, three unique bar concepts with stages for live music and entertainment, on-site parking, and retail sports betting
- Supports purse funding for Churchill Downs Racetrack meets



CHURCHILL

Oak Grove Racing, Gaming & Hotel

	DAK COROVE	Calvert City		
Opened	Sep. 2020	I Q'26		
Total investment (\$ millions)	\$200 ¹	\$40-50		
Proximity to major market	~55 mi. to Nashville	~18 mi. to Paducah		
Retail sports betting	Sept. 2023	I Q'26		
Win/Unit/Day ²	\$357 ³	-		
HRMs	1,230	250		
HRM capacity approval to date	I,500			

¹ Reflects total investment for completed project

² Based on the pari-mutuel wagering data from the Kentucky Horse Racing and Gaming Corporation

³ Based on average of 1,225 operational HRMs for twelve months ended August 31, 2024

Oak Grove Racing, Gaming & Hotel

- Located off of Hwy 24 on the KY / TN border
- ~55 miles from Nashville, Tennessee (MSA pop. ~2.1 million)
- Near Fort Campbell, the second largest military base in the U.S. (MSA pop. ~200,000)
- ~II miles from Clarksville, Tennessee (MSA pop. ~340,000)
- HRM entertainment venue includes:
 - Harness racetrack
 - 128-room hotel with event center and dining areas opened October 2020
 - 3,000 person capacity amphitheater, RV park, and equestrian center opened late spring 2021
 - Retail sports betting began September 7, 2023





Turfway Park Racing & Gaming and Newport Racing & Gaming

		NEWPORT RACING & GAMING			
Opened	Sept. 2022	Oct. 2020			
Total investment (\$ millions)	\$200	\$37			
Proximity to major market	~10 mi. to Cincinnati	~3 mi. to Cincinnati			
Retail sports betting	Sept. 2023	Sept. 2023			
Win/Unit/Day ¹	\$220 ²	\$ 194 ³			
HRMs	850	460			
HRM capacity approval to date	2,500				

¹ Based on the pari-mutuel wagering data from the Kentucky Horse Racing Commission

- 2 Based on average of 814 operational HRMs for twelve months ended August 31, 2024; can expand up to 1,200 HRMs
- 3 Based on average of 457 operational HRMs for twelve months ended August 31, 2024

Turfway Park Racing & Gaming

- Located in Northern Kentucky
- ~10 miles to Cincinnati, OH (MSA pop. ~2.3 million)
- Opened September 1, 2022
- HRM entertainment venue includes:
 - Thoroughbred racetrack, food and beverage offerings, event center, simulcast wagering, and retail sports betting
- Supports purse funding for Turfway Park race meets

Newport Racing & Gaming

- Located in Newport, Kentucky
- ~3 miles to Cincinnati, OH
- HRM entertainment venue includes:
 - Simulcast wagering and retail sports betting
- Supports purse funding for Turfway Park race meets



 $^{\rm I}$ Total investment of \$200 million, inclusive of \$46 million purchase price and \$6 million Tapeta track

Ellis Park Racing & Gaming and Owensboro Racing & Gaming

	ELLIS PARK RACING & GAMING	OWENSBORO RACING & GAMING			
Opened	1922	IQ'25			
Total investment (\$ millions)	\$79	\$100			
Proximity to major market	~5 mi. to Evansville, IN	~6 miles to Owensboro, KY			
Retail sports betting	Sept. 2023				
Win/Unit/Day ¹	\$228 ²				
HRMs	300	600			
HRM capacity approval to date	2,500				

¹ Based on the pari-mutuel wagering data from the Kentucky Horse Racing and Gaming Corporation

 2 Based on average of 298 operational HRMs for twelve months ended August 31, 2024

Ellis Park Racing & Gaming

- Located off Interstate 69 on the KY / IN border
- ~5 miles from Evansville, Indiana
- Facility includes:
 - Thoroughbred racetrack
 - Retail sports betting

Owensboro Racing & Gaming

- Located off US Highway 60 and Wrights Landing Rd.
- ~6 miles east of the City of Owensboro
 - Owensboro, Kentucky is the 4th largest city in Kentucky
- HRM entertainment venue will include:
 - Food and beverage offerings
 - Simulcast wagering area
 - Retail sports betting
- Will support purse funding for Ellis Park race meets

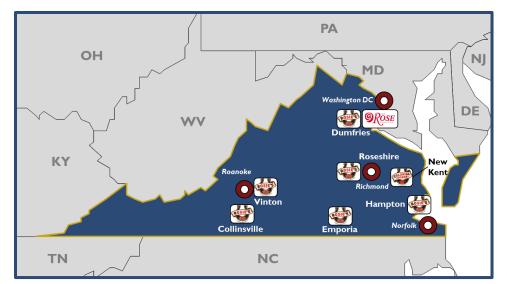


Churchill Downs

HRM Entertainment Venues - Virginia

Virginia statute permits 5,000 HRMs through CDI's ownership and operation of Colonial Downs Racetrack

- Colonial Downs hosts one race day per 100 HRM machines deployed in Virginia with the number of race days increasing as the number of HRMs deployed increases
 - 27 race days in 2024
 - 44 race days in 2025
 - 50 race days in 2026
- CDI has created The Virginia Derby as a Kentucky Derby qualifying race in a newly added April race meet in addition to the August race meet
- Purse contributions from the HRM facilities attract more and better-quality horses resulting in better-quality racing content which strengthens the foundation of the entire horse industry in Virginia and benefits TwinSpires





HRM Entertainment Venues – Virginia

	ROSIES	ORCANING RECOT	ROSIE'S	COLONIAL COLONIAL	Roseshire	ROSIES	ROSIE'S	ROSIE [®] S 7 7 7 ^{game} Room	ROSIES
Region	Norther	n Virginia	C	entral Virginia	L	So	outhern Virg	inia	Western Virginia
Location	Rosie's Dumfries	The Rose Dumfries	Richmond	Colonial Downs New Kent	Henrico County	Hampton	Emporia	Collinsville	Vinton
Opened	Jan. 2021	4Q'24	Jun. 2019	Apr. 2019	4Q'25	Oct. 2019	Sept. 2023	Jul. 202 I	May 2019
Win/Unit/Day ¹	\$808	-	\$526	\$275	-	\$386	\$388 ²	\$342	\$323
HRMs	150	I,650	740	570	~175	700	150	40	470

¹ Based on the historical horse racing reports from the Virginia Racing Commission using the average number of operational HRMs at each facility for the twelve months ended August 31, 2024

² Emporia opened September 26, 2023; Win/Unit/Day reflects the average of 150 operational HRMs for September 26, 2023 through August 31, 2024

TwinSpires Segment



TwinSpires Growth Strategy

Grow core TwinSpires horse racing customers

- Leverage linkage to Kentucky Derby to efficiently acquire customers
- Utilize in-house development team to continue to enhance superior technology platform
- Utilize analytics on customer behavior to drive efficient customer acquisition, retention, and activation

Expand pari-mutuel content and technology services to B2C sports betting platforms

- Seamless delivery of casual betting pari-mutuel platform with single wallet integration
- Provide technology interfaces and ancillary services necessary to accept and settle pari-mutuel wagers via CDI's United Tote
- Provide services necessary to acquire pari-mutuel racing content
- Potential for sports wagering sponsorships of the Kentucky Derby
- Will generate incremental content fees for CDI racetracks

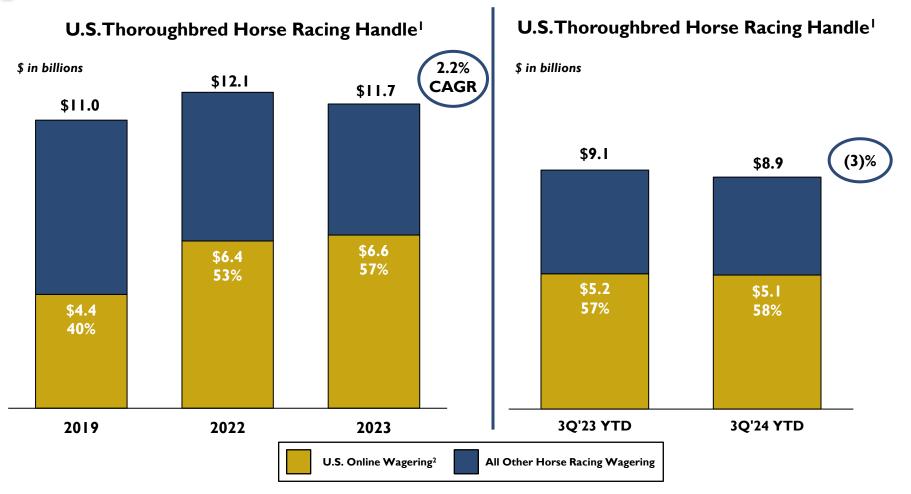
Key Metrics							
\$ in millions	2023	3Q'24 YTD					
Revenue	\$458	\$393					
VPY / VPQ	+4%	+13%					
Adjusted EBITDA	\$132	\$128					
VPY / VPQ	+16%	+32%					

TwinSpires is the premier pari-mutuel content and technology provider

TwinSpires Horse Racing

Horse Racing Industry Handle and Online Wagering

Online wagering on horse racing has grown significantly since 2019



¹ Represents wagering on U.S. Thoroughbred Horse Racing as reported by Equibase

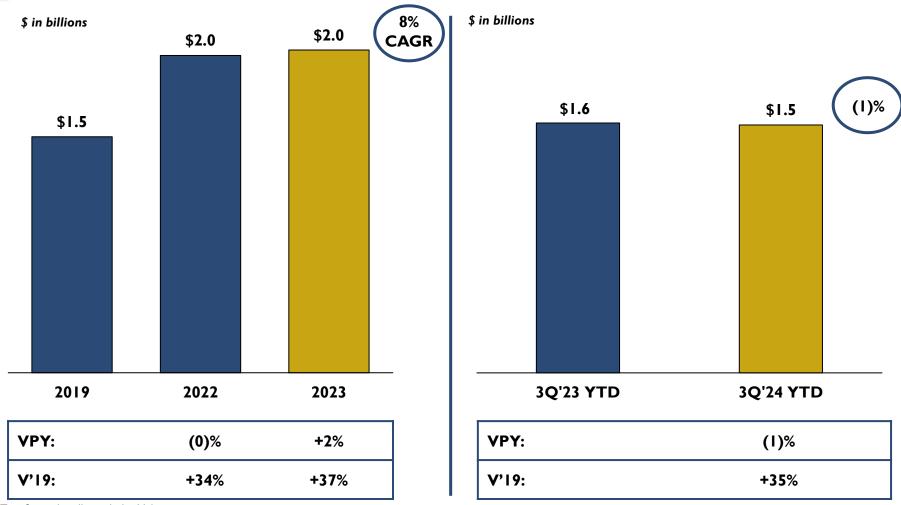
² U.S. Online Wagering as reported by the Oregon Racing Commission



TwinSpires Horse Racing

TwinSpires Handle Growth

TwinSpires Horse Racing handle¹ has also grown significantly since 2019



¹ TwinSpires handle excludes Velocity

TwinSpires Horse Racing

TwinSpires Horse Racing business is a well-proven, profitable, and growing platform built on pari-mutuel wagering economics

41

Strategic Advantages

Linkage to the Kentucky Derby

- Inexpensively acquire new customers each year with an affinity for horse racing
- Access to premier content because of ownership of the Kentucky Derby

Customer relationships

- Highly engaged and growing database
- Differentiate VIP relationships to build loyalty and retention
- Unique ability to create once in a lifetime experiences at the Kentucky Derby

Technology platform and analytics

- Own technology platform with in-house development team
- Utilize analytics on customer behavior to drive efficient customer acquisition, retention, and activation

Management team

Significant online wagering and technology experience

24/7/365 Wagering in 16 Countries with ~165,000 Races at 360 Racetracks

















CHURCHILL DOWNS

TwinSpires B2B Growth Strategy – FanDuel and DraftKings Agreements

FanDuel

- Agreement began in January 2023
- FanDuel created a fully integrated and seamless wagering experience with a single wallet for their customers who want to bet on sports and on horse racing with FanDuel TV driving ongoing engagement
- Key components of agreement:
 - Non-exclusive Kentucky Derby sponsorship rights for sports wagering
 - Content fees for wagers that FanDuel accepts on CDI's owned or controlled horse racing content, including the Kentucky Derby
 - Exclusive TV rights to racing content at all CDI Thoroughbred racetracks excluding specified content such as Kentucky Derby Week
 - Utilization of CDI's United Tote business to facilitate pari-mutuel wagering on its platforms in the U.S. including FanDuel Sportsbook and TVG



DraftKings

- DraftKings launched DK HORSE in March 2023 ahead of the 149th running of the Kentucky Derby in May 2023
- DK HORSE allows DraftKings' eligible customers to bet on horse racing using a standalone branded app
- Key components of agreement:
 - TwinSpires provides advanced deposit wagering ("ADW") technology to DraftKings for a full endto-end label ADW solution
 - CDI provides DraftKings pari-mutuel wagering rights to horse racing content owned or controlled by CDI, including the Kentucky Oaks and Kentucky Derby
 - CDI also secures, on behalf of DraftKings, additional horse racing content for use on DK HORSE





Gaming Segment



Gaming Segment

Regional Gaming Properties

Diverse portfolio of gaming properties

Strategic Advantages

Local approach

- Unique brands and marketing strategies
- Menus and offerings reflect local tastes
- Promotions catered to local customer base
- Loyal player base

Business intelligence analytics

 Utilize analytics on customer behavior to optimize customer trips and casino / food and beverage offerings

Leverage corporate gaming expertise

- Return on invested capital focused
- Gaming floor layout and game mix optimization focus
- Centralized slot purchasing to leverage size
- Centralized marketing resources facilitate shared best practices

Regional property gaming leaders

- Significant overall gaming experience
- Stable executive leadership maintains local market focus

Key Metrics							
\$ in millions	2023	3Q'24 YTD					
Revenue ¹	\$975	\$788					
VPY / VPQ	+28%	+6%					
Adjusted EBITDA ²	\$489	\$387					
VPY / VPQ	+16%	+3%					

¹ Revenue does not include revenue from our equity investments

² Adjusted EBITDA includes our portion of EBITDA from our equity investments



Wholly-Owned Gaming Properties

Ten wholly-owned regional gaming properties

State	Property	Acres	Slots ^ı & Video Poker / VLTs ^ı	Tables ¹	Racetrack	Hotel Rooms	Retail Sportsbook
FL	Calder Casino	54	1,080	6	-	-	
IA	Hard Rock Hotel & Casino Sioux City	15	660	20	-	54	\checkmark
IN	Terre Haute Casino Resort	48	1,000	36	-	122	✓
LA	Fair Grounds Slots and VSI ²	145	2,030 ³	-	\checkmark	-	\checkmark
ME	Oxford Casino and Hotel ⁴	97	970	24	-	107	\checkmark
MD	The Casino at Ocean Downs	167	880	18	\checkmark	-	\checkmark
MS	Harlow's Casino Resort & Spa	85 ⁵	670	20	-	105	\checkmark
MS	Riverwalk Casino Hotel	22	590	П	-	76	\checkmark
NY	del Lago Resort & Casino	83	1,670	80	-	205	\checkmark
РА	Presque Isle Casino	270	1,540	34	\checkmark	-	\checkmark

¹ Units as of December 31, 2023

² Fair Grounds operates 15 OTBs across southeast Louisiana

³ Includes slots, video poker, and HRMs as of December 2023. Fair Grounds's HRMs (approximately 500) are subject to pending litigation. Please see our Form 10-Q filed on October 23, 2024 for more details.

⁴ Oxford retail sportsbook is approved but pending final regulations

⁵ Leased land



Gaming Properties

Terre Haute Casino Resort

Built the new Terre Haute Casino Resort

- Located ~70 miles southwest of Indianapolis, Indiana
- Up to \$290 million investment
- Entertainment amenities include:
 - 1,000 slot machines
 - 36 table games
 - High-limit gaming lounge
 - 122-room luxury hotel
 - Signature sports bar with TwinSpires retail sports betting offering
 - Several food and beverage offerings
- Grand opening:
 - Casino opened April 5, 2024
 - Hotel opened May 15, 2024



Equity Investments

Rivers Casino Des Plaines (61% Ownership)

- Premier location on 21 acres in Des Plaines, IL (~17 mi. from Chicago)
- ~2,000 positions^{1,2} (1,520 slot machines and 120 table games)
- Eight food and beverage outlets plus a VIP lounge
- Retail and online BetRivers sportsbook



Miami Valley Gaming (50% Ownership)

- Located on 120 acres in Lebanon, OH (North of Cincinnati, south of Dayton)
- ~2,200 video lottery terminals¹ and four dining facilities
- Joint venture (50/50) with Delaware North



¹ Units as of December 31, 2023

² For purposes of statutory requirements, slot machines are counted as 0.9 positions and table games are determined based on type of game (Craps tables have 10 positions, all others have 5 positions).



Capital Management



Capital management philosophy based on creating long-term shareholder value

Maintain broad and expedient access to the capital markets

Ideal target is 3.0x-4.0x bank covenant net leverage - willing to go higher for a strategic investment

Engage in open and active dialogue with rating agencies and institutional investors

Investments focused on creating long-term shareholder value

- Invest in organic investments to expand offerings in high growth areas with returns above cost of capital
- Pursue strategic acquisitions
- Dividends are considered annually by the Board of Directors based on the health of the Company
- Opportunistic share repurchases dependent upon free cash flow generation, leverage levels, and other investment opportunities to grow the business



Capital Projects

Capital	2024 Forecast	2025 Outlook			
Maintenance	\$90 - \$105 million	\$100 - \$110 million			
Project	\$450 - \$550 million	\$250 - \$325 million			
	 Churchill Downs Ellis / Owensboro New Hampshire Terre Haute Virginia 	 Starting Gate Pavilion & Courtyard Ellis / Owensboro Virginia Calvert City 			

Capacity for Future Investments

- 4.0x TTM Bank Net Leverage as of September 30, 2024
- Significant balance sheet flexibility
- \$1.2 billion revolving credit facility
- Demonstrated ability to access debt markets with attractive rates / terms

M&A and Organic Capital Investments are a Core Discipline of Our Team

Disciplined M&A

- Rivers Casino Des Plaines
- P2E: ~7.8x multiple including tax benefits, < 7.8x after realizing synergies from the Exacta transaction
 - Provides substantial scale and expands historical racing geographic diversification
 - Future development rights and opportunities
- Exacta Systems

Focused Capital Investments

- Target unique, high cash generating assets
- Churchill Downs Racetrack
 - Homestretch Club Jockey Club Suites
 - First Turn Experience Starting Gate Pavilion &

Courtyard

- Paddock Project
- Kentucky, Virginia, and New Hampshire HRMs
- Terre Haute Casino Resort

Strategic Seller of Assets

- Big Fish Games
 - Purchased for \$835 million¹ Dec. 2014
 - Sold for \$990 million¹ in Jan. 2018
 - > 50% levered IRR
- Calder land sales in 2016 and 2022
 176.7 total acres, \$317.5 million² total
- Arlington property sale in 2023
 326 acres, \$197.2 million² total

¹ Gross, prior to settlement of working capital adjustments and transaction costs

² Gross, prior to real estate commissions



CDI has returned over \$1.9 billion of capital to shareholders since 2015

Dividends

- January 2025 will be 14th consecutive increase in dividend per share
- Over \$230 million paid to shareholders in dividends since 2015¹

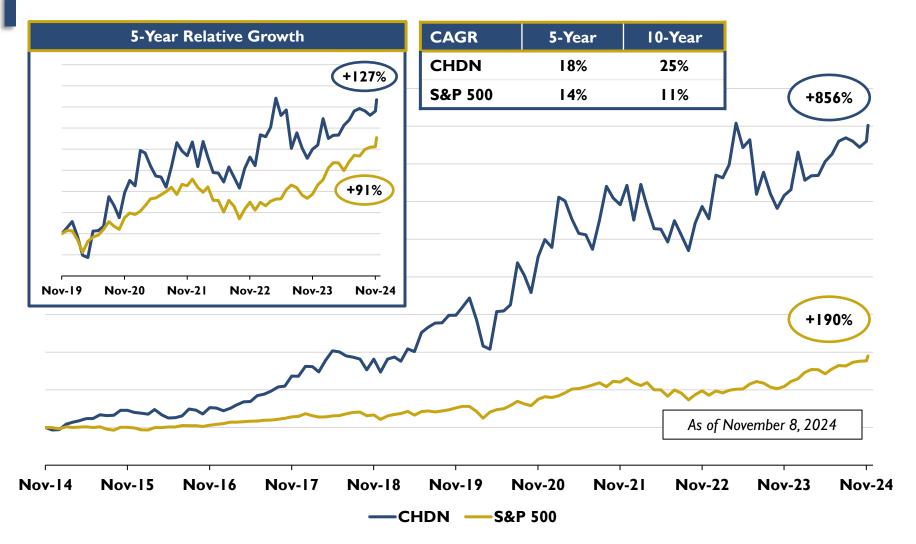
Share Repurchases

- Returned nearly \$1.7 billion to shareholders through share repurchases since 2015²
 - Repurchased ~34.5 million shares at an average price of ~\$49 per share^{2,3}
- \$170.9 million remaining under the 2021 Stock Repurchase Plan on September 30, 2024

Reflects our long-term commitment to effectively return capital to shareholders unless there are more attractive growth opportunities

Capital Management

Churchill Downs Incorporated vs. S&P 500 10-Year Relative Growth



Environmental, Social, and Governance



ESG

CDI Approach to Environment, Social and Governance ("ESG")

ESG Committee established to lead ESG initiatives

- Cross-functional team led by CFO
- CDI's Nominating & Governance Committee provides oversight to the Committee and CDI leadership regarding CDI's ESG strategy
- Oversight of CDI's responsible gaming, compliance, environmental, health and safety, sustainability, corporate social responsibility, corporate governance, and other efforts regarding public policy matters and commitments

Responsible Gaming

- CDI only operates in regulated gaming markets
- CDI promotes responsible gaming at all of our properties and online, for all of our products and services
- CDI's leadership team and CDI's Audit Committee of the Board of Directors provide oversight

Environment

- CDI is committed to environmental responsibility in the communities in which we operate
- CDI initiatives at properties to lessen energy and water usage, to decrease carbon emissions, and to responsibly manage waste are ongoing

Social

- CDI is investing in the communities in which we operate
- CDI supports its team members by assisting with funding of continuing education and pursuit of professional licenses and designations, various leadership programs, and programs to help those in need

Governance

- We strive to attract a Board with diversity of race and gender, as well as general diversity of background and experiences including financial, industry, and risk experience
- Each member of the Board brings unique skills and experiences to the team and plays a vital role in the direction of CDI

CDI Approach to Responsible Gaming

CDI is committed to promoting responsible gaming at all of our properties and online, for all of our products and services

Team Members

We provide the knowledge and skills regarding:

- Importance of responsible gaming
- CDI policies related to responsible gaming
- CDI policies regarding advertising and direct marketing
- How to actively recognize and respond to requests for information and to incidents

Customers and Guests

We provide information regarding:

- Self-restriction and self-exclusion programs to not receive direct marketing and to be denied access to any CDI property
- Education on how the games work, tips on how to play responsibly, and to provide referrals and support for problem gambling treatment

Monitoring

CDI's Audit Committee oversees compliance with responsible gaming regulations:

- Quarterly self reporting of property incidents by CDI Leadership Team
- Periodic internal audits reported to CDI's Audit Committee and state gaming regulators

Periodic state gaming regulator audits

Notes:

I. Please visit the ESG section of our Investor Relations webpage to view our Responsible Gaming and Advertising Policy.

CHURCHILL DOWNS

CDI Approach to Equine and Jockey Health and Safety

CDI is committed to protecting and furthering equine and jockey health and safety at all of our racetracks

Horseracing Integrity and Safety Act (HISA)

- Independent body responsible for implementing national standards for medication usage and racetrack safety
- The Anti-Doping and Medication Control (ADMC) Program was implemented in May 2023 and the Racetrack Safety Program was implemented in July 2022
 - The ADMC creates a national set of rules and standards for the treatment of horses
 - This was a welcome change from the prior model where states had their own independent medication programs
 - HISA contracted veterinarians perform pre-race veterinary examinations of each horse competing prior to each and every race

Equine Safety and Welfare

- "Safety from Start to Finish" Program
- All horses competing undergo veterinary reviews before each race or timed high-speed workout
- Equine medical center and on-site equine PET scan at CDRT to help detect and prevent injuries
- CDI is investing in new technologies to monitor and assess equine athletes (e.g., StrideSAFE)

Racing Integrity

- Barn security and contact logs
- Escorts and horse identification prior to races
- Increased out-of-competition testing
- HISA has hired a 23-year FBI veteran as their Director of Intelligence and Strategy with an extensive team that will use intelligence gathering, data analysis, and investigations to further strengthen the integrity of the industry

Jockey Health and Safety

 CDI tracks have numerous emergency medical technicians onsite during racing and training to provide care to jockeys







CDI Approach to the Environment

We have ongoing initiatives at our properties:

- To lessen energy and water usage
- To decrease our carbon emissions
- To responsibly manage waste

Examples of these initiatives include:



- We are committed to installing LED lighting in all of our newly constructed properties and converting to LED lighting at our existing properties
- Our properties are implementing a wide range of recycling initiatives
- Our teams have enhanced the efficiency of our heating and cooling systems, including nightly setbacks, high efficiency compressors on HVAC equipment, and demand controlled ventilation at our properties
- We installed large pipes at Churchill Downs Racetrack to act as storage basins during heavy rainfalls, reducing an estimated 12 million gallons of wastewater overflows into the neighboring communities
- Eight of our properties have worked with Restaurant Technologies to utilize cooking oil recycling, reducing used cooking oil by 90,624 pounds annually

We are committed to reducing our impact on the environment in the communities in which we operate.



ESG

CDI Approach to Social

CDI is investing in the communities in which we operate

- CDI contributes over \$5.0 million annually via grants and in-kind donations to over 750 organizations
- Each year, CDI donates tickets and experiences to nonprofit fundraising auctions, resulting in > \$2.5 million raised to benefit various charitable causes
- Our team members demonstrate their commitment to our communities through toy and food drives, neighborhood beautification projects, mentorship projects, and assisting nonprofits with a variety of volunteer initiatives like our Repair Affair Project with New Directions
- Our Kentucky Oaks charitable initiative fundraises for women's health advocacy, primarily focused on breast and ovarian cancer
 - More than \$1.5 million raised for women's health advocacy since its inception
 - Partnerships with Norton Cancer Institute and Horse & Hopes help to provide preventative access to underserved women, including those that work in the equine industry
 - Attendees are encouraged to incorporate pink or teal into their outfit and 150 breast and ovarian cancer fighters and survivors march in the Survivors Parade

CDI supports its team members by assisting with funding of continuing education and pursuit of professional licenses and designations, various leadership programs, and programs to help those in need

59

- Our Business & Technology Rotational Program is a 2-year development track that provides a unique professional development and mentorship opportunity for young professionals to work with seniorlevel leaders
- CDI supports and encourages its team members to continue their academic growth by offering tuition reimbursement following one year of service
- The Helping Others Receive Support in Emergencies (HORSE) Program is a nonprofit charitable organization established by CDI to provide confidential emergency financial assistance to team members and their families in situations caused by unforeseeable and uncontrolled hardships

Notes:

I. Please visit the ESG section of our Investor Relations webpage to view our Code of Conduct and Anti-Human Trafficking Policy.





CHURCHILL DOWNS

ESG

CDI Approach to Governance

Strong Board of Directors - eight highly qualified members that play a vital role in the direction of CDI

7 of 8 directors are independent

- Fully independent Audit and Compensation committees
- 3 of 7 independent directors are women or diverse
 Board includes financial, industry and risk management experts

Oversight by Board of Directors regarding critical governance responsibilities

- Risk Management
- Responsible Gaming
- Cybersecurity

Sustainability

Code of Conduct

Single-class capital structure protects investor rights

Mandatory Board of Director retirement age of 72

Significant shareholder engagement throughout the year

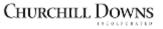
Policies and practices in place to protect the integrity of our business

- Anti-money laundering policy
- Anti-corruption policy

Notes:

I. Please visit the Governance section of our Investor Relations webpage to view our Charters and Governance Documents.

 Mandatory ethics and cybersecurity training for all full-time employees





Management Team



Bill Carstanjen Chief Executive Officer

- Chief Executive Officer since Aug. 2014; Director since 2015
- President and COO, Mar. 2011 Aug. 2014; COO, Jan. 2009 Mar. 2011
- EVP, General Counsel & Chief Development Officer, July 2005 Dec. 2008
- Former Executive of GE
- Began career as attorney with Cravath, Swaine, & Moore LLP in NYC
- Columbia Law School

Bill Mudd President and Chief Operating Officer

- Chief Operating Officer since Oct. 2015
- President and Chief Financial Officer, Aug. 2014 Oct. 2015
- Chief Financial Officer from Oct. 2007 to Aug. 2014
- I 5-year multi-industry, multi-business background with GE
- Former Captain in the U.S. Army Reserves
- B.A. in Mathematics from Bellarmine University; MBA



Marcia Dall

Executive Vice President and Chief Financial Officer

- Chief Financial Officer since Oct. 2015
- Public company Chief Financial Officer for Erie Insurance Group / Erie Indemnity (Nasdaq: ERIE), Mar. 2009 to Oct. 2015
- 20+ year tenure with GE / GE Capital in finance / operational / executive roles
- B.S. in Accounting Indiana University; MBA Kellogg School of Management at Northwestern University; CPA

Board of Directors



Alex Rankin Chairman of the Board

- Independent Chairman since 2018
- Director since 2008
- Chairman of the Board of Sterling G. Thompson Company, LLC
- President of Upson Downs Farm, Inc.
- Chairman of James Graham Brown Foundation



Bill Carstanjen

- CEO since 2014; Director since 2015
- CDI President and COO, 2011 2014; COO, 2009 2011
- CDI EVP, General Counsel & Chief Development Officer, 2005 2008
- Former Executive of GE
- Began career as attorney with Cravath, Swaine, & Moore LLP in NYC



Ulysses Bridgeman, Jr.

- Director since 2012
- Owner and CEO of Heartland Coca-Cola Bottling Company
- Previously owner & CEO of various companies operating over 450 restaurants in 20 states
- From 1975 1987 played professional basketball for the Milwaukee Bucks and Los Angeles Clippers

Board of Directors (continued)



Andréa Carter

- Director since 2022
- Senior Executive Vice President and Chief Human Resources Officer for Global Payments, Inc. in Atlanta
- Extensive human resources executive experience with Habitat for Humanity, Ralph Lauren, Newell Rubbermaid, and The Home Depot



Doug Grissom

- Director since 2017
- Managing Director of Madison Dearborn Partners' Business & Government Software and Services team
- Previously with Bain Capital, McKinsey & Company and Goldman Sachs



Daniel Harrington

- Director since 1998
- Chair of Compensation Committee
- President and CEO of HTV Industries, Inc.
- Extensive financial, accounting, and Chief Executive experience

Board of Directors (continued)



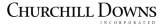
Karole Lloyd

- Director since 2018
- Chair of Audit Committee and serves on the Nominating & Governance Committee
- Former Vice Chair and Southeast Regional Managing Partner for Ernst & Young LLP
- Serves on the Board of Directors of Aflac Inc.
- Handled mergers, IPOs, acquisitions, and divestures for EY



Paul Varga

- Director since 2020
- Former Chairman and CEO of Brown-Forman Corporation
- Serves on the Board of Directors of Macy's Inc.
- Considerable experience and expertise in corporate finance, building brand awareness, product development, marketing, and sales



CDI Racetrack Overview

Racetrack	Churchill	Ellis	Colonial	Presque Isle	Turfway	Fair	Miami Valley	Oak	Ocean
	Downs	Park	Downs	Downs	Park	Grounds	Gaming	Grove	Downs
Location	Louisville,	Henderson,	New Kent,	Erie,	Florence,	New Orleans,	Lebanon,	Oak Grove,	Berlin,
	Kentucky	Kentucky	Virginia	Pennsylvania	Kentucky	Louisiana	Ohio	Kentucky	Maryland
Race Season	May-Jul. & Sept. & Nov.	JulAug.	JulSept.	May-Oct.	NovApr.	NovMar.	JanMay	AprJul.	May-Sept.
Type of Racing	Thoroughbred	Thoroughbred	Thoroughbred	Thoroughbred	Thoroughbred	Thoroughbred	Standardbred (Harness)	Standardbred (Harness)	Standardbred (Harness)

In addition to the results provided in accordance with GAAP, Churchill Downs Incorporated (the "Company", "we", "our") also uses non-GAAP measures, including EBITDA (earnings before interest, taxes, depreciation and amortization) and Adjusted EBITDA.

The Company uses non-GAAP measures as a key performance measure of the results of operations for purposes of evaluating performance internally. These measures facilitate comparison of operating performance between periods and help investors to better understand the operating results of the Company by excluding certain items that may not be indicative of the Company's core business or operating results. The Company believes the use of these measures enables management and investors to evaluate and compare, from period to period, the Company's operating performance in a meaningful and consistent manner. The non-GAAP measures are a supplemental measure of our performance that is not required by, or presented in accordance with, GAAP, and should not be considered as an alternative to, or more meaningful than, net income or diluted EPS (as determined in accordance with GAAP) as a measure of our operating results.

We use Adjusted EBITDA to evaluate segment performance, develop strategy, and allocate resources. We utilize the Adjusted EBITDA metric to provide a more accurate measure of our core operating results and enable management and investors to evaluate and compare from period to period our operating performance in a meaningful and consistent manner. Adjusted EBITDA should not be considered as an alternative to operating income as an indicator of performance, as an alternative to cash flows from operating activities as a measure of liquidity, or as an alternative to any other measure provided in accordance with GAAP. Our calculation of Adjusted EBITDA may be different from the calculation used by other companies and, therefore, comparability may be limited.

Adjusted EBITDA includes our portion of EBITDA from our equity investments and the portion of EBITDA attributable to noncontrolling interest.

Adjusted EBITDA excludes:

- Transaction expense, net which includes:
 - Acquisition, disposition, and property sale related charges;
 - Other transaction expense, including legal, accounting, and other deal-related expense;
- Stock-based compensation expense;
- Asset impairments;
- Gain on property sales;
- Legal reserves;
- Pre-opening expense; and
- Other charges, recoveries, and expenses.

Further information relevant to the interpretation of non-GAAP financial measures and reconciliations of these non-GAAP financial measures to the most comparable GAAP measures, including reconciliations for the periods other than the three and nine months ended September 30, 2023 and 2024, respectively, is available on the reports we file from time to time with the SEC, including our Annual Report on Form 10-K, Quarterly Reports on Form 10-Q, and Current Reports on Form 8-K. Copies of reports we file with the SEC are posed on our website.



Reconciliation from GAAP to Non-GAAP Financial Measures

Reconciliation of Comprehensive Income to Adjusted EBITDA

	Three Mor Septem	nths Ended Iber 30,	Nine Months Ended September 30,		
(in millions)	2024	2023	2024	2023	
Net income attributable to Churchill Downs Incorporated	65.4	61.0	355.1	359.7	
Net income attributable to noncontrolling interest	0.8	-	1.7	-	
Net income and comprehensive income	66.2	61.0	356.8	359.7	
A 1 P					
Additions:	49.6	42.1	145.7	121.8	
Depreciation and amortization	49.6 73.1	42.1			
Interest expense	19.9		217.0	197.8 130.2	
Income tax provision EBITDA	\$ 208.8	20.8 \$ 9 .8	125.4 \$ 844.9	\$ 809.5	
	4	+			
Adjustments to EBITDA:					
Stock-based compensation expense	\$ 7.I	\$8.I	\$ 23.2	\$ 24.8	
Arlington exit costs	-	0.1	-	9.4	
Pre-opening expense	7.8	5.0	23.6	11.4	
Other expenses, net	1.0	0.7	1.3	7.6	
Asset impairments	3.9	-	3.9	24.5	
Transaction expense, net	(4.0)	1.5	0.7	1.8	
Other income, expense:					
Interest, depreciation and amortization expense related to	10.6	[0,]	31.4	29.8	
equity investments	10.0	10.1	51.1	27.0	
Rivers Des Plaines' legal reserves and transaction costs	-	-	0.3	-	
Other charges and recoveries, net	0.1	0.9	(6.7)	-	
Gain on sale of Arlington	-	-	-	(114.0)	
Total adjustments to EBITDA	26.5	26.4	77.7	(4.7)	
Adjusted EBITDA	\$ 235.3	\$ 218.2	\$ 922.6	\$ 804.8	
Adjusted EBITDA by segment:					
	\$ 93.0	\$ 80.9	\$ 473.0	\$ 386.5	
Live and Historical Racing TwinSpires	\$ 73.0 42.5	\$ 80. 9 33.9	\$ 473.0 128.3	\$ 300.3 97.2	
Gaming	123.3	122.3	386.8	375.2	
Total segment Adjusted EBITDA	258.8	237.1	988.1	858.9	
All Other	(23.5)	(18.9)	(65.5)	(54.1)	
Total Adjusted EBITDA	\$ 235.3	\$ 218.2	\$ 922.6	\$ 804.8	
	φ 233.3	\$ 210.Z	\$ 722.0	9 UUT.U	

